
A threshold analysis for the cost-effectiveness of hepatitis B and C testing in emergency departments in the UK



Jack Williams^{1,2}, Peter Vickerman^{2,3}, Sam Douthwaite⁴, Gaia Nebbia⁴, Laura Hunter⁵, Terry Wong⁶, Murad Ruf⁷, Alec Miners^{1,2}.

 Department of Health Service Research and Policy, London School of Hygiene & Tropical Medicine, UK 2) The National Institute for Health Research Health Protection Research Unit (NIHR HPRU) in Blood Borne and Sexually Transmitted Infections at University College London, UK 3) Population Health Sciences, University of Bristol, UK 4) Department of Infection, Guy's and St Thomas' NHS Trust, London, UK 5) Emergency Department, Guy's and St Thomas' NHS Trust, London, UK 6) Department of HIV/GU Medicine, Guy's and St Thomas' NHS Trust, London, UK 7) Gilead Sciences Medical Department, London, UK

Background

The prevalence of blood borne viruses (BBVs) is higher in emergency department (ED) attendees compared to the general population, due to higher attendance of marginalised populations.

Studies have suggested a prevalence of up to 2% and 2.9% for hepatitis B (HBV) and hepatitis C (HCV) in EDs in England, although this varies considerably across regions.¹

Results

Testing was cost-effective at a HBsAg prevalence of **0.25%** or higher, and at a HCV RNA prevalence of **0.3%** or higher (Figure 1).

Figure 1: Incremental cost-effectiveness ratio (ICER) for testing by prevalence

HIV testing in EDs in the UK is recommended in high prevalence areas (prevalence of 0.2% or higher), but there is no defined threshold for hepatitis testing.

Hepatitis testing for those already receiving blood tests in EDs, could provide an efficient setting to diagnose and treat those living with undiagnosed hepatitis.

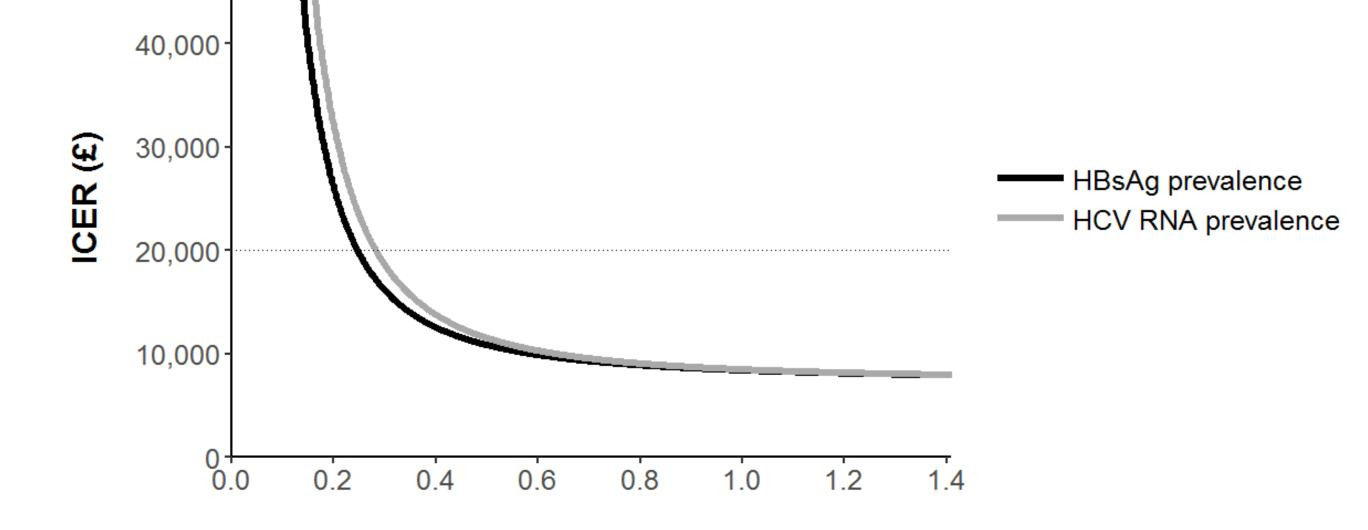
Methods

A Markov model was developed to analyse the impact of opt-out hepatitis C (HCV) and hepatitis B (HBV) testing in EDs in the UK.

The model used data from studies of ED testing in the UK to parameterise test costs and intervention effects (Table 1). Utilities, health state costs and transition probabilities were derived from the literature

We considered what prevalence of HCV (RNA-positive) and HBV (HBsAg) would be required to make ED testing cost-effective at an incremental cost-effectiveness ratio (ICER) threshold of £20,000 willingness to pay per quality adjusted life year (QALY) gained.

We also performed threshold analyses, considering the prevalence required for the intervention to be cost-effective across various test costs and intervention effects.



Prevalence (%)

Our threshold prevalence estimates are highly sensitive to the cost of the test, and the effectiveness of the intervention, i.e. the proportion of patients successfully contacted (Figure 2).

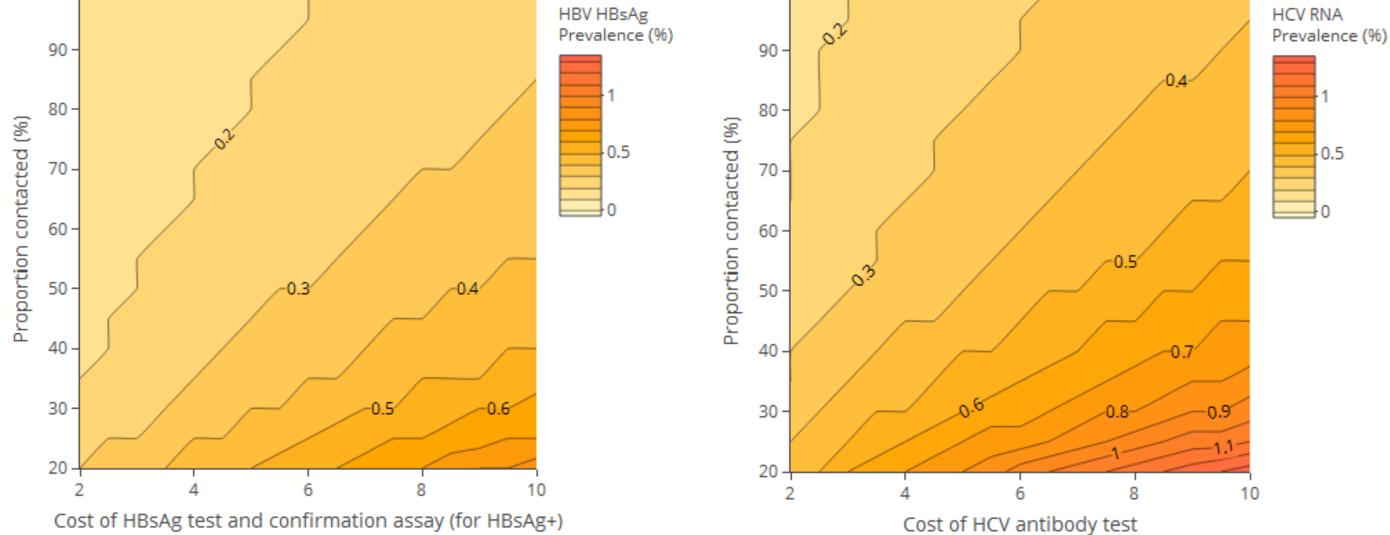
The results were also sensitive to the cost of treatment, the proportion of individuals that required linkage to care, and the proportion of individuals accepting treatment (post referral).

Figure 2: Threshold analysis for prevalence required for cost-effectiveness by intervention effectiveness (proportion of patients successfully contacted) and cost of test



Table 1: Key model parameters

HBV parameters	Value	Source
Proportion of positive patients successfully contacted	64.7%	Parry ² , Evans ³
Proportion requiring linkage to care*	52.4%	Parry ² , Evans ³
Proportion attending referral and accepting treatment	77.4%	Parry ² , Evans ³
HBV antigen test (and reflex confirmation if HBsAg+)	£5.79	Guys St Thomas Trust ⁴
Annual Peg-IFN / TDF costs	£3672 / £578	British National Formulary
Cost per contact individual	£10.30	Parry ² / PSSRU ⁵
HCV parameters	Value	Source
Proportion of positive patients successfully contacted	61.8%	Parry ² , Evans ³
Proportion requiring linkage to care*	49.5%	Parry ² , Evans ³
Proportion attending referral and accepting treatment	53.2%	Parry ² , Evans ³
HCV Antibody test cost	£3.51	Bradshaw ⁶
HCV RNA test cost	£68.38	Bradshaw ⁶
DAA treatment	£10,000	Assumption / Hurley ⁷
		Parry ² / PSSRU ⁵



Limitations

Intervention effects and linkage to care estimates are based on two London ED studies only, both with their own limitations.

Many testing pathways for HBV and HCV exist across UK EDs

The model did not consider transmission, meaning benefits associated with reduced onward transmission are not captured.

Conclusions

Early evidence suggests that ED testing based linkage to care for HBV and

* New diagnoses, or known diagnoses not engaged in care

Funding

The research was funded by the National Institute for Health Research Health Protection Research Unit (NIHR HPRU) in Blood Borne and Sexually Transmitted Infections at University College London in partnership with Public Health England (PHE), in collaboration with London School of Hygiene & Tropical Medicine (LSHTM). The views expressed are those of the authors and not necessarily those of the NHS, the NIHR, the Department of Health or Public Health England. We acknowledge members of the NIHR HPRU in BBSTI Steering Committee: Caroline Sabin, Anthony Nardone, Catherine H. Mercer, Gwenda Hughes, Greta Rait, Jackie Cassell, William Rosenberg, Tim Rhodes, Kholoud Porter, Samreen Ijaz and Sema Mandal.

PV and the University of Bristol have received funding from Gilead to perform the economic analysis. The funder had no role in study design, data collection and analysis or decision to publish. SD, GN and LH have received, technical expertise, project management and funding as part of an ABPI joint working initiative between Guy's & St Thomas' NHS Foundation Trust and Gilead.

HCV is likely to be cost-effective in many UK ED's.

Additional studies are required to evaluate ED testing across regions, using epidemiological, linkage to care and cost data specific to each region. This can help provide estimates to inform public health guidelines in the UK.

References

1) Hopkins et al. J Hepatology 2018;68:S156 2)Parry et al. Epidemiology and Infection. 2018;146(8):1026-35. 3) Evans et al. PLOS ONE. 2018;13(7):e0198520 4) Guys and St Thomas Trust – personal correspondence 5) Curtis et al. Personal Social Services Research Unit, University of Kent. 2017. 6) Bradshaw et al. HIV Medicine. 2018;19(S1):52-7 7) Hurley R. Slashed cost of hepatitis C drugs spurs drive to eliminate the disease. BMJ. 2018;361

